Facility Tags

EntryTag® Holder and Inserts

- Works in conjunction with existing permit-to-work systems and assists in meeting OSHA confined space standards
- The system states the minimum requirements of entry to the confined space or whether the area is in prohibition and cannot be entered

Catalog #	Description	Size	Qty.
ENT-ETSH157	Do Not Enter holder	11.25 in x 6 in	10/pk
ENT-ETSH 500	Confined Space holder	11.25 in x 6 in	10/pk
ENT-ETSH 505	Do Not Use Equipment holder	11.25 in x 6 in	10/pk
ENT-ETSH 506	Manlift holder	11.25 in x 6 in	10/pk
ENT-ETSH BLANK-FG	Blank holder	11.25 in x 6 in	10/pk
ENT-ETSH157A	Do Not Enter kit*	11.25 in x 6 in	1 kit

*Kit includes 10 holders, 10 status inserts and 1 pen.



FNT-FTSI532 5 75 in x 7 625 in 100/pk



5 75 in x 7 625 in 100/pk



FNT-FTSI 594 5 75 in x 7 625 in 100/pk





100/pk



MUL-FITL 230 2 in x 6.5 in 100/pk

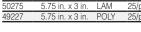
Confined Space Tags


- Heavy-duty Laminated Polyester (LAM) Durable polyester laminate completely encapsulates and protects graphics while withstanding moisture, grease, chemicals and extreme temperatures. These tags exceed OSHA's 50-lb. pull force requirement for lockout tagout and include 3/8 in. heavy duty brass grommets. Nylon ties included.
- Economy Polyester (POLY) Rigid polyester surface exceeds OSHA's 50-lb. pull force requirement for lockout tagout. Tags include 3/8 in. rolled brass eyelets. Nylon ties included.
- Cardstock (CARD) Cardstock tags provide an economical, yet durable, material option. Attachment strings included.



49234	5.75 in. x 3 in.	LAM	25/p
49228	5.75 in. x 3 in.	POLY	25/pl








0

CONTI	CONTINED SPACE			
Signed by:	n span BANECON N Poet Consumer Wasto	SEE OTH	IER SIDE	
50287	5.75 in.	x 3 in.	LAM	25
50206	5.75 in	v 2 in	DOI V	26





SE BRADY.	HS8290 BRADELCOM		
50291	5.75 in. x 3 in	. LAM	25/
50290	5.75 in. x 3 in	. POLY	25/p





65299	5.75 in. x 3 in.	LAM	25/pk
65270	5.75 in. x 3 in.	POLY	25/pk
65456	5.75 in. x 3 in.	CARD	25/pk

